2021 Mid-Year Review



766,874 Pounds of Food Rescued

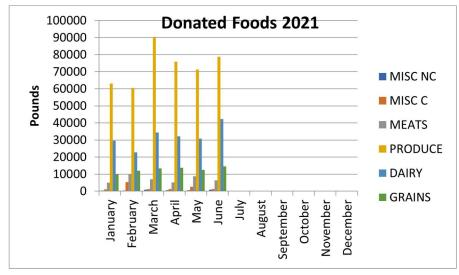
57% Produce

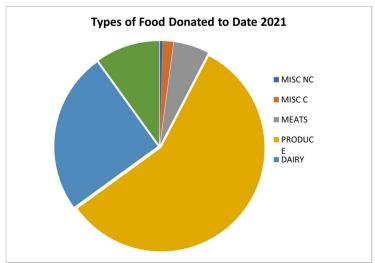
25% Dairy

10% Grains

6% Meats

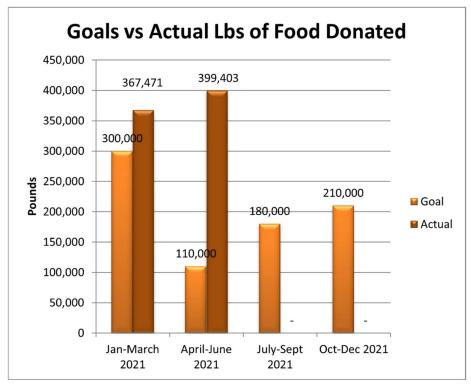
2% Other

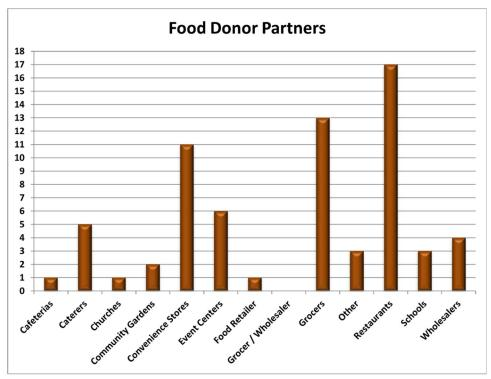




2021 Food Rescue Goal

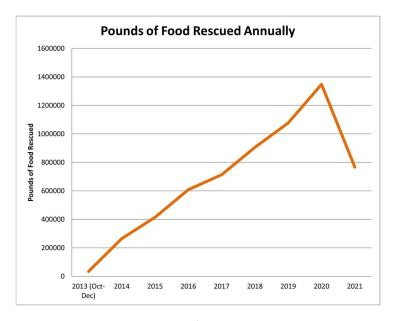
Originally 800,000 Pounds – Will be Updated



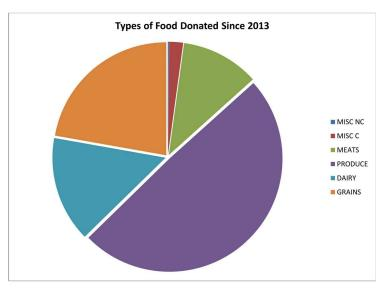


Current Number of Saving Grace Partners

42 Food Donors at 69 Locations
39 Nonprofit Agency Partners at 42 Locations



Note: 2021 number is for January to June only



Pounds of Food Received by Year

| | MISC NC | MISC C | MEATS | PRODUCE | DAIRY | GRAINS | TOTAL | VALUE |
|------------------------|---|--------|--------|---------|--------|---------|---------|-----------------|
| 2013 | | 65 | 4154 | 9731 | 14216 | 5715 | 33881 | |
| 2014 | | 4628 | 54136 | 94152 | 44799 | 66887 | 264424 | |
| 2015 | | 2578 | 78117 | 138308 | 44606 | 151751 | 415360 | |
| 2016 | | 5368 | 67962 | 261932 | 61591 | 212040 | 608893 | |
| 2017 | | 3526 | 81285 | 310291 | 93290 | 225119 | 713721 | |
| 2018 | | 4162 | 108186 | 455555 | 134063 | 203799 | 905765 | |
| 2019 | 5925 | 49698 | 139283 | 499350 | 190137 | 193290 | 1077684 | |
| 2020 | 3205 | 35449 | 89344 | 857405 | 198440 | 164138 | 1347981 | |
| 2021 – through June | 3638 | 12532 | 41205 | 441549 | 192041 | 75909 | 766874 | |
| LIFETIME | 9130 | 105474 | 622467 | 2626724 | 781144 | 1222738 | 6134583 | |
| TOTAL | | | | | | | | \$10,612,828.35 |
| | *Category totals are estimated based on a percentage of the total weighed received pounds | | | | | | | |

Amount of Food Kept Out of Our Landfills

January to June 2021 – 383 tons Lifetime – 3,067 tons



This is the equivalent of removing the annual emissions of **334 passenger vehicles** from the environment so far in 2021 and conserving **1,419,206 gallons of gasoline** from Oct. 2013 – June 2021.

Source: EPA

Lifetime Total of Food Rescued

6,134,583 pounds

Valued at \$10,612,828

From Sept. 30, 2013, to June 30, 2021



Saving Grace's Fleet of four refrigerated trucks and one refrigerated van